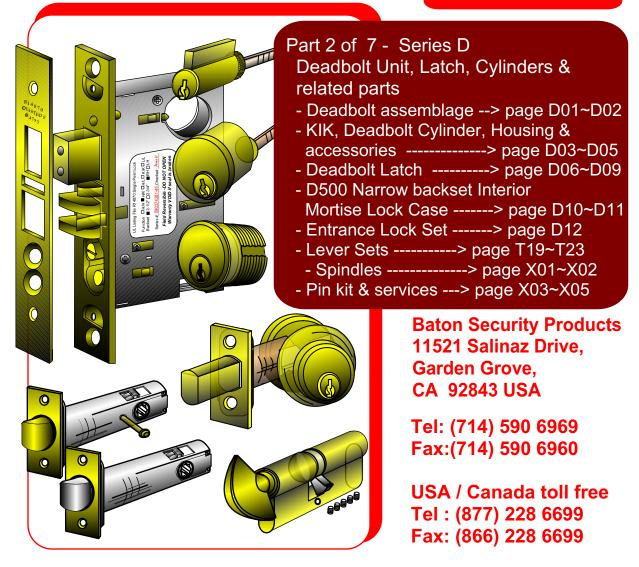
baton[®] Security Products since

Catalogue 2016.10 Decorative Door Hardware



Tooling, manufacturing as well as purchasing stock items are additional benefits of doing business with Baton.

www.batonlockusa.com www.batonhardware.com Email : Sales@batonlockusa.com



Dear Clients:

It is our pleasure to present for your reference the latest Catalogue and Price List for the decorative door hardware.

Baton has accumulated the experience in the manufacturing and distribution of the security locking devices and related hardware since 1973. Since then, we have consistently provided clients with a wide range of high quality locking devices along with the edge necessary in today's security industry.

At Baton, our goal is to provide you with the highest quality not only in security products but also in customer service. To assist you with your product needs, our Customer Services Department is open from 8:00 AM until 4:30 PM Pacific Time, Monday through Friday.

The following pages show the product lines we constantly carry in our warehouse located at Garden Grove, California. Nevertheless, tooling, manufacturing as well as purchasing stock items are value added benefits of doing business with us. Your complete satisfaction is our goal. Please call our Customer Service Representatives at 1-877-baton99 (228 6699) and let us know how we can best serve you. Should you have any other needs regarding locking devices, please call our CSR at the following numbers:

Toll free Tel : 1-877 - 228 6699	Toll free Tel : 1-800 - 395 8880
Fax: 1-866 - 228 6699	Fax: 1-888 - 395 8880
 Mortise Door Lock, Low Profile	 High security locks and devices of
Deadbolts, Tubular Latches	all kinds for Vending, Laundry,
and components European Profile Cylinders, Rim	Casino and Video Gaming Industries Padlocks - Brass, Laminated steel,
Cylinders, Key in knob and	Hardened steel and Stainless steel
Mortise Cylinders Decorative Hardware Special locks for Payphone, Casino,	for Coin-Op Industries and general
Gaming and Vending Industries.	public Do-it-yourselves general hardware

Sincerely,

Peace Hsu President

baton[®] Security Products Sales Policy

Terms and Freight Policy -

All prices are based on FOB our warehouse. Net 30 days can be arranged upon approval on open account others will be C.O.D. or prepaid. Any past due account is subject to a financial charge at 1.5% on unpaid balance billed monthly. No further shipment will be honored until account is brought back to current. Service charges will apply to all the returned checks. Unless you specify otherwise, will use a carrier and route of our choice. Claim for loss or damage in transit should be made by you against the carrier. All goods are shipped at the customers risk; our responsibility ceases upon delivery in good order to the carrier.

<u>Receipt and Return Goods Policy -</u>

Any discrepancy regarding the shipment must be claimed within five(5) days after merchandise received. Any return item should be received within 30 days of invoice date. A "RGA" number must be obtained from our CSR Department prior to the merchandise returned. The returned goods must be in original packaging and salable condition. There will be a 25% restocking charge and freight on merchandise returned or refused for reasons other than defect or incorrect shipment. No special or custom made order can be returned other than factory defect.

Orders and Cancellations -

Order and/or cancellations will not be processed without written confirmation from customer. Any order shipped before written request of cancellation or change is received will incur handling charges as stated above. Special orders and custom made items are not cancelable after a period of 3 days from date of order. Partial orders shall be accepted by the customer and paid for at the contract prices and terms. Order received by Baton constitute acceptance of terms outlined in this document. Baton is not responsible for any loss or damage due to delays or extended delivery dates of goods.

Limited Warranty -

Baton warrants that its products will be free from defects in materials and workmanship (excluding oxidation or discoloration) for a period of one year from the date of sales to the user. Our only obligation will be to replace the defective product or parts upon inspection, together with proof of purchase from one of our agents dated within the warranty period. We assume no liability for any labor charges regarding the removal or reinstallation of the products; nor will we cover any freight, postage, traveling or handling expense relative to the product. Damage caused by accident, misuse, abuse or improper installation are not covered by this warranty. Except as expressly stated herein, there is no warranty, whether expressed or implied, provided by Baton. No other person has authority to assume any obligation or liability in addition to this warranty.

Validity and Special Note -

This catalogue with Price List enclosed is good for six (6) months from the date issued and supersedes all previous catalogues and Price Lists. Baton is not responsible for any typographic errors or errors in indication.

Series D420 Solid Brass Low Profile Deadbolt Assemblage - Modern

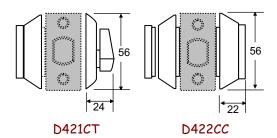
Baton's D420 Series Deadbolts provide quality, style and beauty, coupled with unmatched locking reliability. The 2 piece tandem machined brass security collars are designed for a wider range of application in door thickness. 'Schlage-C' keyway, supplied with 2 large bow brass keys per lock as standard. Available: Keyed Different (KD), Keyed Alike (KA) in groups, Master Keying (MK) and Construction Keying (CK).

Two styles are available from stock: Model D421 Single Cylinder Deadbolt features an easy way to operate interior thumb-turn and can be locked or unlocked from exterior with a key.

The model D422 Double Cylinder Deadbolt can be locked or unlocked from either side with a key.

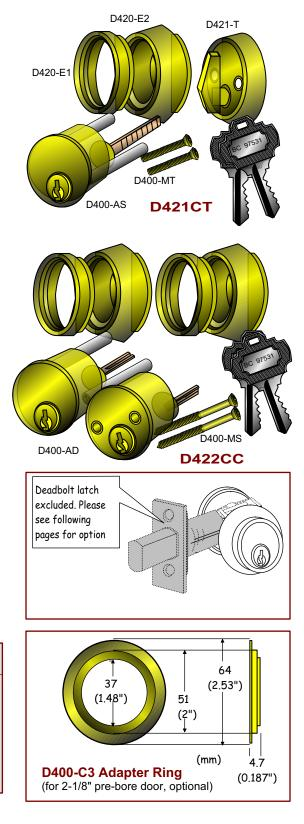
Ideal for 1-1/2" ~1-3/4" face bored mount. For 2-1/8" pre-bored door, please use the optional D400-C3 Adapter Ring as shown . Finishes: US10B, 15, 15A, 19, 26 & 3.

The Deadbolt assemblage excludes the Deadbolt Latch. Please see the following pages for optional models and Backsets available from stock.



Stock No.	Description			
D421CT	Deadbolt Cylinder/Trim assemblage, Modern, Single Cylinder			
D422CC	Deadbolt Cylinder/Trim assemblage, Modern, Double Cylinder			
D400-C3	Adapter Ring			

(See page D03 for detailed spec of the trim rings)



Series D460 Solid Brass Low Profile Deadbolt Assemblage -Classic

Baton's D460 Series Deadbolts have the same construction as D420 but come with classic style trim ring and interior Thumb Turn assembly. The 2-piece tandem forged brass security trim rings are designed for a wider range of application in door thickness. 'Schlage-C' keyway, supplied with 2 large bow brass keys per lock as standard. Available: Keyed Different (KD), Keyed Alike (KA) in groups, Master Keying (MK) and Construction Keying (CK).

Two styles are available from stock:

botor

Security Products

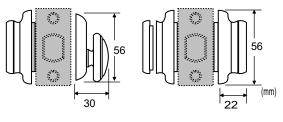
Model D461 Single Cylinder Deadbolt features an easy way to operate interior thumb-turn and can be locked or unlocked from exterior with a key.

The model D462 Double Cylinder Deadbolt can be locked or unlocked from either side with a key.

Ideal for 1-1/2" ~1-3/4" face bored mount. For 2-1/8" pre-bored door, please use the optional D400-C3 Adapter Ring as shown.

Finishes: US10B, 15, 15A, 19, 26, 3 & 5.

The Deadbolt assemblage package excludes the Deadbolt Latch. Please see the following pages for optional models and Backsets available from stock.

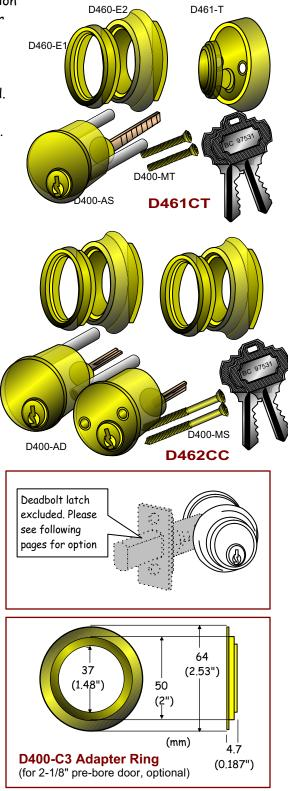


D461CT

D462CC

Stock No.	Description
D461CT	Deadbolt Cylinder/Trim assemblage, Classic, Single Cylinder
D462CC	Deadbolt Cylinder/Trim assemblage, Classic, Double Cylinder

(See page D03 for detailed spec of the trim rings)





Series D4 Solid Brass Low Profile Trim Rings & Adapter Ring

These beautiful quality small and main Trim Rings as used for the Series D420 and D460 Deadbolts can be purchased separately. Two styles are available.

Finishes: US10B, 15, 15A, 19, 26 & 3.

Contemporary Trim Rings

Stock No	Description.
D420-E1	Small trim ring 1/8"
D420-E2	Main trim ring 7/16"

Classic Trim Rings

Stock No.	Description
D460-E1	Small trim ring 1/8"
D460-E2	Main trim ring 7/16"

Adapter Ring

Model D400-C3 Adapter Rings are constantly stocked for your convenience. These rings are utilized for installing locks on a 2-1/8" door preparation.

Finishes:

US10B, 15, 15A, 19, 26, 3 & 32D.

Stock No.	Size
D400-C3	dia 2.535" x4.7mm H



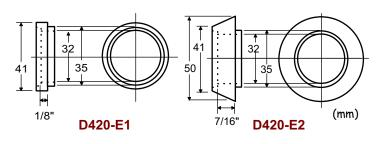




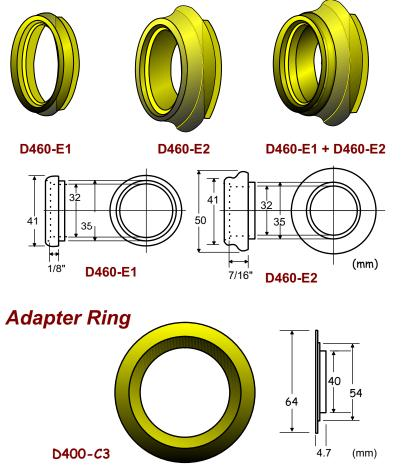


D420-E2

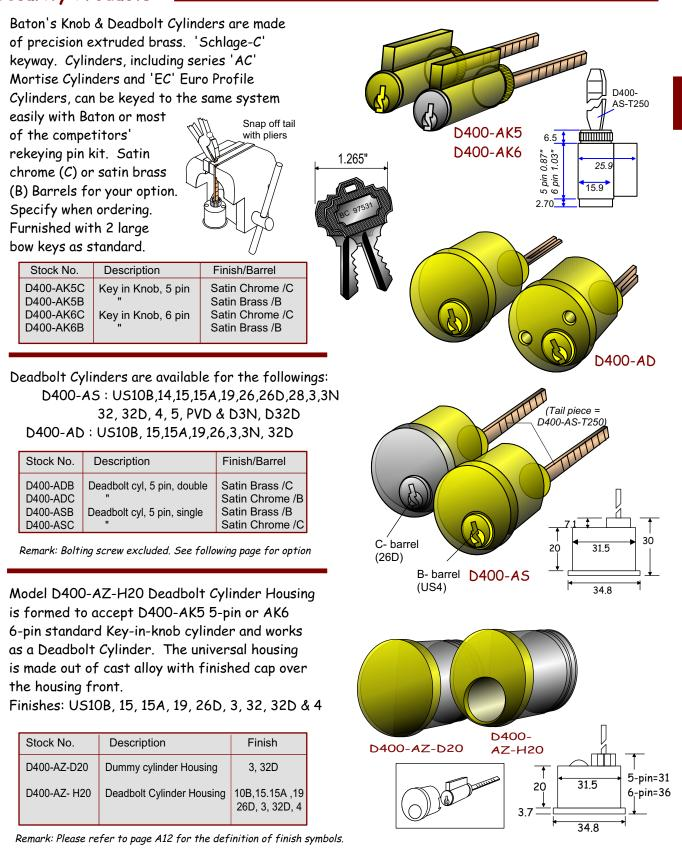
D420-E1 + D420-E2



Classic Trim Rings



Series 'D' Solid Brass Knob, Deadbolt Cylinders & Accessories





Series 'D' Backup Plate & Accessories for Deadbolt Cylinders

Backup plate for Single Deadbolt Cylinder, brass The Deadbolt Bracket, steel construction, is designed for using on communication door mount.

Stock No.	Description
D400-AS-B281 D400-DZ-023	Brass backup plate, dia59.2 x 1.5mm T. Deadbolt Bracket

Standard & Extended Tail Piece for Deadbolt Cylinder, Steel, with snapable segments in 1/4" increments. Packed 10 pcs per bag.

Stock No.	Description/Size (L x W x T)
D400-AD-T075	Tail piece f/double $0.75" \times 0.244" \times 0.085"$
D400-AD-T093	Tail piece f/double $0.93" \times 0.244" \times 0.085"$
D400-AS-T170	Tail piece f/single, $1.70" \times 0.228" \times 0.078"$
D400-AS-T227	Tail piece f/single, $2.27" \times 0.232" \times 0.078"$
D400-AS-T232	Tail piece f/single $2.32" \times 0.275" \times 0.082"$
D400-AS-T250	Tail piece f/single $2.5" \times 0.25" \times 0.082"$
D400-AS-T400	Tail piece f/single $4" \times 0.252" \times 0.078"$

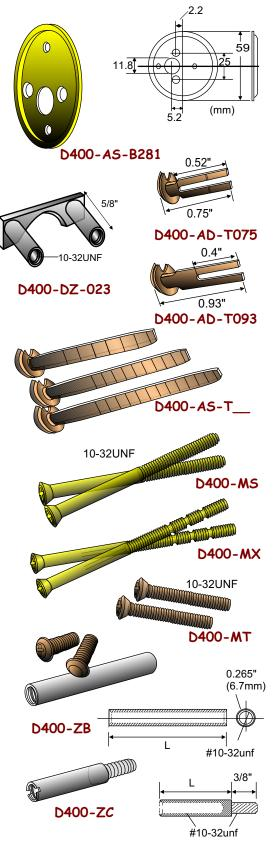
Bolting Screws are made of steel. 3 sizes are available. Packed 10 pcs (5 pairs) per bag.

Finishes: US10B, 14, 15A, 19, 3, 5 & S(raw steel)

Stock No.	Description
D400-MS-	10-32UNF x 2-1/4" L
D400-MT-	10-32UNF x 1-1/4" L
D400-MX-	10-32UNF x 3-1/16"L w/3 ring cuts

Screw Posts are made of steel and are nickel plated. Models D400-ZB are tapped with 10-32unf threads at both ends, furnished with one each of the ball raised countersunk head screws, one each of the '+' and plain head. Ideal for through bolting of trim fastening. 2 sizes in finishes of US10B, 14, 15A, 3 & 5 are available. Models D400-ZC have 10-32unf threaded both for the male and female ends. Can be adapted on to Deadbolt cylinders (D400-AS/AD/AK-H20) for easy installation or work as extension for thicker door application. 4 sizes are in stock for your choice. Packed 10 per bag.

Stock No.	Description
D400-ZB 086 D400-ZB 185 D400-ZC 050 D400-ZC 087 D400-ZC 100 D400-ZC 125	Screw Post set, 3/4" Screw Post set, 1-5/8" Screw Post/Extension Coupler, 1/2" Screw Post/Extension Coupler, 7/8" Screw Post/Extension Coupler, 1" Screw Post/Extension Coupler, 1-1/4"
D400-20 123	



Series D400 Heavy Duty Latch Bolt & Accessories (1)

Baton's Series D4 heavy duty Deadbolt Latches are of all metal construction, featuring a full 1" throw latch bolt. The latch bolts are made of solid brass with hardened steel anti-saw roller, stainless steel with hardened steel anti-saw roller or hardened steel to meet your security needs at all levels. Five models in the standard Bolt finishes, (See following pages) are offered for combination with some 18 finishes for the Faceplate/Strike assemblages, providing the widest range of choice for your finish selection.

baton

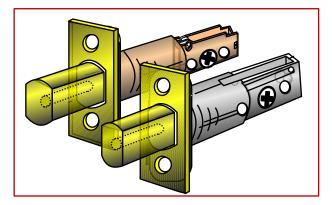
Security Products

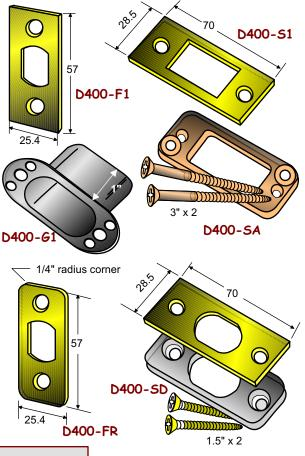
Furnished with Faceplate (D400-F1), Strike (D400-S1), Security Strike (D400-SA), Dust Box (D400-G2) and Mounting Screws are standard. Please see the following chart for the finish matching.

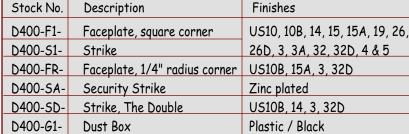
FAceplate/Strike Assemblage				
Assemblage A US3, 4, 5, 9, 10B, 19, PVD				
Assemblage B	US14, 15, 15A, 26, 26D, 32, 32D			
Assemblage C	US10B, 3 (with UL + F symbol)			
Assemblage D	US15A, 32D (with UL + F symbol)			

1/4" radius corner Faceplate and strong Strike combo D400-SD "The Double" are optional.
D400-SC has a smaller opening for the Deadbolt tongue and served with a 3mm thick heavy duty inner strike that can be bolted together onto the door frame for added security.

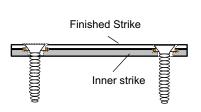
All accessories can be ordered as separate purchase items. Please see the following chart for the details and finishes available from stock.







Remark: Please refer to page A12 for the definition of finish symbols.

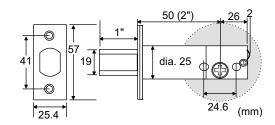


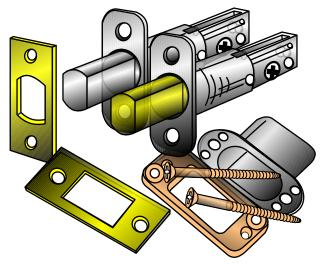
Series D400 Heavy Duty Latch Bolt & Accessories (2)

Model D400-DA50

Heavy Duty Deadbolt Latch, 2"

- Case : Die Cast Zinc Alloy, nickel plated
- Bolt : Solid brass features anti-saw hardened steel roller/concealed, satin brass (B) or satin nickel (N) Backset : 50mm (2")





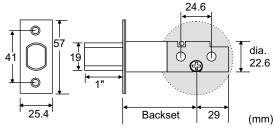
Model No.	Backset	Case Material	Tongue Material	Tongue Finish	Anti-saw Roller	Faceplate / Strike*
D400-DA 50B	50mm (2")	Cast Alloy	Extruded Brass	Satin Brass (B)		Assemblage A
D400-DA 50N	50mm (2")	Cast Alloy	Extruded Brass	Satin Nickel (N)		Assemblage B

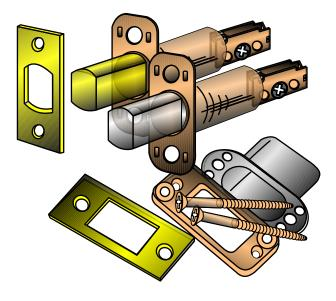
Model D400-DB60/70

Deadbolt Latch, 60mm/70mm

- Case : Steel, yellow zinc plated
- Bolt : -Solid brass features anti-saw hardened steel roller/concealed, satin brass(B) or satin chrome(C).
 -Stainless Steel features anti-saw hardened steel roller/concealed,

Backsets : 60mm (2-3/8"), 70mm (2-3/4")





Model No.	Backset	Case Material	Tongue Material	Tongue Finish	Anti-saw Roller	Faceplate / Strike*
D400-DB 60B	60mm(2-3/8")	Steel	Extruded Brass	Satin Brass (B)	Concealed	Assemblage A
D400-DB 60C	60mm(2-3/8")	Steel	Extruded Brass	Satin Chrome (C)	Concealed	Assemblage B
D400-DB 605	60mm(2-3/8")	Steel	Stainless Steel	Stainless S. (S)	Concealed	Assemblage A
D400-DB 70B	70mm(2-3/4")	Steel	Extruded Brass	Satin Brass (B)	Concealed	Assemblage A
D400-DB 70C	70mm(2-3/4")	Steel	Extruded Brass	Satin Chrome (C)	Concealed	Assemblage B
D400-DB 705	70mm(2-3/4")	Steel	Stainless Steel	Stainless S. (S)	Concealed	Assemblage A

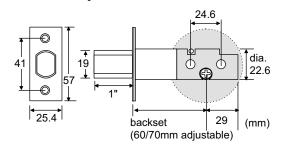
'*' - Faceplate/Strike assemblages - see page D06

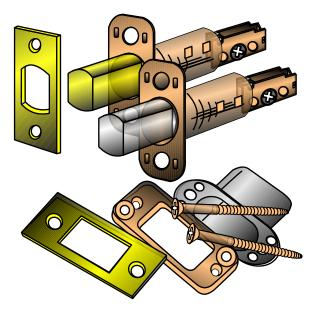
Series D400 Heavy Duty Latch Bolt & Accessories (3)

Model D400-DC67

Deadbolt Latch, 60/70 adjustable Case : Steel, yellow zinc plated Bolt : Solid brass features anti-saw hardened steel roller/concealed, satin brass(B) or satin chrome(C) Backsets : 60mm (2-3/8") & 70mm (2-3/4")

Adjustable





D08

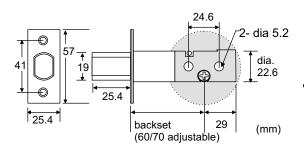
Model No.	Backset / Adjustable	Case Material	Tongue Material	Tongue Finish	Anti-saw Roller	Faceplate / Strike*
D400-DC 67B	60/70mm	Steel	Extruded Brass	Satin Brass (B)		Assemblage A
D400-DC 67C	(2-3/8" & 2-3/4")	Steel	Extruded Brass	Satin Chrome (C)		Assemblage B

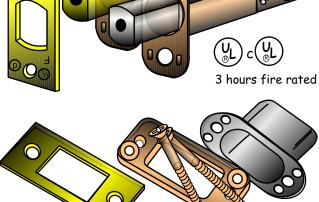
^wO 6

Model D400-DF67

Deadbolt Latch, UL+ F3 hours, 60/70 adjustable

- Case : Steel, yellow zinc plated
- Bolt : Solid brass features anti-saw hardened steel roller, satin brass (B) or satin nickel (N)
- Backsets : 60mm (2-3/8") & 70mm (2-3/4") Adjustable





Model No.	Backset / Adjustable	Case Material	Tongue Material	Tongue Finish	Anti-saw Roller	Faceplate / Strike*
D400-DF 67B	60/70mm	Steel	Extruded Brass	Satin Brass (B)	Yes	Assemblage C
D400-DF 67N	(2-3/8" & 2-3/4")	Steel	Extruded Brass	Satin nickel(N)	Yes	Assemblage D

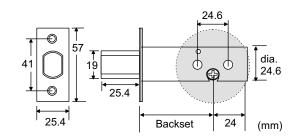
'*' - Faceplate/Strike assemblages - see page D06

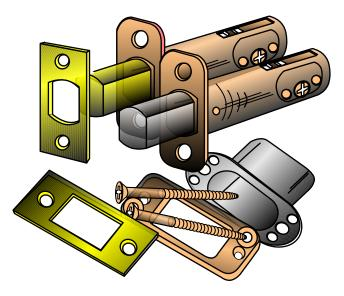


Series D400 Heavy Duty Latch Bolt & Accessories (4)

Model D400-DH60/70 Deadbolt Latch,

Housing : Steel, yellow zinc plated Latch tongue : Solid Hardened steel, satin brass(B) or satin nickel(N) Backsets : 60mm (2-3/8"), 70mm (2-3/4")

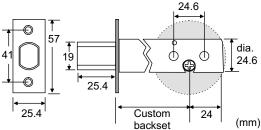


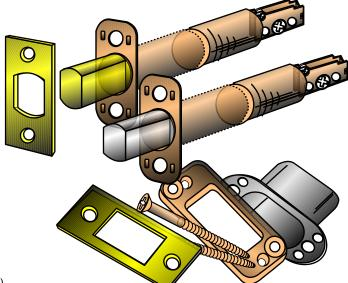


	Model No.	Backset	Case Material	Tongue Material	Tongue Finish	Anti-saw Roller	Faceplate / Strike*
	D400-DH 60B	60mm(2-3/8")	Steel	Hardened Steel	Satin Brass (B)	No	Assemblage A
I	D400-DH 60N	60mm(2-3/8")	Steel	Hardened Steel	Satin Nickel (N)	No	Assemblage B
I	D400-DH 70B	70mm(2-3/4")	Steel	Hardened Steel	Satin Brass (B)	No	Assemblage A
l	D400-DH 70N	70mm(2-3/4")	Steel	Hardened Steel	Satin Nickel (N)	No	Assemblage B

Model D400-DX 00

Custom made Extended Deadbolt Latch -Extended backset deadbolt Latch in various lengths can be ordered as custom made item. The Latch tongue can be ordered in satin brass or satin chrome; takes standard Faceplate and strike. Please call Baton's CSR for details.





Model No.	Backset	Case Material	Tongue Material	Tongue Finish	Anti-saw Roller	Faceplate / Strike*
D400-DX 00B	Custom	Steel	Extruded Brass	Satin Brass (B)	Concealed	Assemblage A
D400-DX 00C	Custom	Steel	Extruded Brass	Satin Chrome (C)	Concealed	Assemblage B

'*' - Faceplate/Strike assemblages - see page D06

Series 'D500' Narrow backset Interior Mortise Lock Case

Baton models D530 & D550 Entrance/ Privacy narrow style lever strength Mortise Latch is constructed with quality metal working parts for smooth and durable operation.

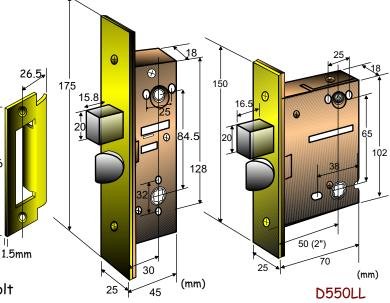
Deadbolt is operated by Thumb Turn from inside, by key from outside. The non-handed spring latch is operated by Lever from either side. The Deadbolt and latch are supplied with chrome finish (D) only.

Both models require very little lever action to retract the bolt. The deadbolt is featured with a universal hub, and can be operated by a Turn piece as a privacy lock, or accommodated with a Single or Double Deadbolt cylinder (Baton D400-AS, D400-AD) as a storeroom lock.

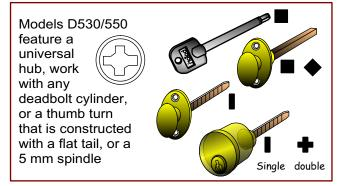
Supplied with a Faceplate, Strike, Dust Box and Screws.

Hub size: 8.0mm on Square/ 7.3mm on Diamond Finishes: US10B, 3 and 32D





D530LL



Model No.	Backset	Function	Retracting	Depiction
D530LL D	1-3/16" (30mm)	Entrance (without egress) Latch by Lever from either side. Deadbolt by key outside, by Turn Piece (single cylinder) or key (double cylinder) inside.	17 degree downward	
D550LL D	2" (50mm)	Entrance (without egress) Latch by Lever from either side. Deadbolt by key outside, by Turn Piece (single cylinder) or key (double cylinder) inside.	30 degree downward	

Series 'D' Interior Mortise Lock -2

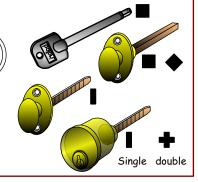
Baton series D600 Interior Entrance/Privacy Mortise Lock Case is constructed with quality metal working parts for smooth and durable operation. The extruded solid brass Deadbolt is featured with a universal hub, can be operated by a Turn piece that is formed with a 5mm Spindle or a flat tail as a privacy lock; or accommodated with a Single or Double Deadbolt cylinder (Baton D400-AS/AD, D400-AK) as a storeroom lock. The forged brass Latch is non-handed and can be operated by Knob from either side. Model D613 features with an egress feature - operate the inside Knob retracts Deadbolt and Latch simultaneously. Latch/Deadbolt can be ordered in satin brass (B) or satin nickel (N).

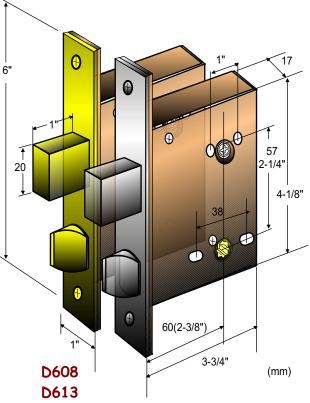
Supplied with a Faceplate, Strike (AZ-S!C), Dust Box and mounting Screws.

Models D608/613 feature a universal hub, work with any deadbolt cylinder, or a thumb turn that is constructed with a flat tail, or a 5 mm spindle

boton

Security Products



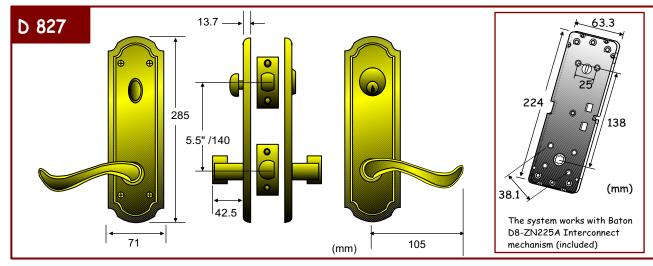


The deadbolt is Supplied with a Faceplate, Strike, Dust Box and Mounting Screws. Hub size: 8.0mm on Square / 7.3mm on Diamond Finish in stock : US10B, 3 and 32D

Model No.	Backset	Function	Depiction
D608	2-3/ 8" (60mm)	Entrance (without egress) Latch by Knob from either side. Deadbolt by key outside, by Turn Piece (single cylinder) or key (double cylinder) inside.	
D613	2-3/ 8" (60mm)	Entrance (with egress) Latch by Knob from either side. Deadbolt by key outside, by Turn Piece inside. Inside Knob retracts latch and deadbolt simultaneously.	



Model D827 Entrance Lock Set & Interconnect Mechanisms



Baton's Model D 827 Interconnect Entrance Lock combines elegance, beauty and security with the strength of a deadbolt function. The Trim and Lever are made of forged brass, and features our quality deadbolt (series D4) with all brass cylinder (D400-A5), machined brass security collar, brass strike and the patented Tubular Latch (series LT-783/786) to add even more security and durability. Both the latch and deadbolt are retracted simultaneously. One quick twist of the lever inside unlocks both the latch and deadbolt. Thus panic-proofing a residence without compromising security, at the same time, adding a touch of class. The 5-7/16" Lever to deadbolt (center to center) design fits most of the pre-bored doors on the market. The non-handed design of the lever allows it to be installed either way. Available to order with 2-3/8" (60mm) or 2-3/4" (70mm) backsets. Please specify when ordering. Furnished with Dust boxes and mounting Screws. Finishes: US10B, 15A, 26, 26D & 3

Stock No.	Description
D827-283/286	Entrance lock set, 2-3/8" or 2-3/4" backset

The Interconnect Mechanisms can also be purchased separately. 3 models are available:

D8-ZN200A -

works with Baton series LT583/586/883/886 Tubular Latch, that a 28 degrees twist of the Lever inside unlocks the latch and deadbolt D8-ZN200B -

twist of the lever inside unlocks the latch and deadbolt

works with Baton series LT680/683/686 Tubular Latch, that a 52.5 degrees twist of the lever inside unlocks the latch and deadbolt D8-ZN225 -

works with Baton LT783/786 LS Tubular Latch, that a 28 degrees

50

Stock No.	Retraction	Latch recommended	Trim styles
D8-ZN200A D8-ZN200B	28 degree 52.5 degree	LT583/586/590/883/886 LT683/686/880	KK, LL, HK*, HL* KK, LL. HK*, HL*
D8-ZN225A	0	LT783/786 LS	

D8-ZN200

Remark: '*' HK/HL - Baton Transfer Unit (LT-RT281A/281B) is to apply

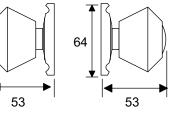
Series 'TX-K' Crystal & Brass Knob Sets

Baton Series 'TX-K' Knob Sets combine style and beauty. Three models are available.

Model TX-KC41 is featured with 2-5/16" Crystal Glass Knobs. The Rosette and knob shank are made of brass. Finish: US26 & PVD

The knob of Models TX-KM53 and KM54 are made of forged brass, and are featured with a double Rosette design. The bolting screws are concealed behind the K/H Snap-On upper Rosette. Both the sea uper and lower Rosettes are made of wrought brass. Hub size: 8mm on square

ble. are ith K/K latch see page L1~L13





 Model Nos.
 Description

 TX-KC41
 Knob set, Crystal glass

US10B, 15, 15A, 26, 3 & PVD

Finishes available :

TX-KM53

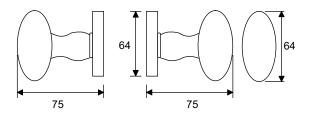
TX-KM54

Latch and Mortise Lock case and Spindle are separate purchase items. Please refer to

a) pages L01~L09 for Series 'LT' Tubular Latches and related accessories

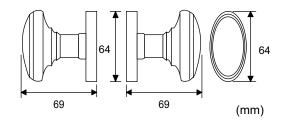
Knob set, Forged brass Knob set, Forged brass

- b) pages A01 to A10 for Series 'A' Mortise Lock Cases and
- c) pages D10, D11 and E01~E13 for Series 'D', 'E','F', 'G', 'K' Mortise Lock Cases
- d) page T25 for optional Spindles



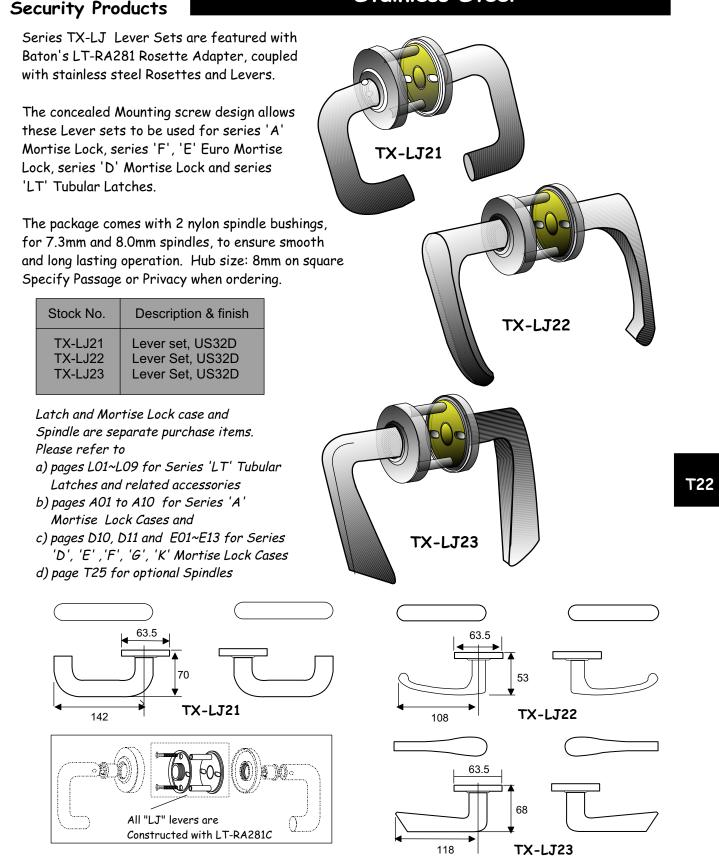
TX-KM53

TX-KM54



Series 'TX-LJ' Lever Sets - Stainless Steel

baton



Model TX-LK81 Classic Lever Set - Solid Stainless Steel

Baton Series TX-LK81 Lever Set combines elegance and classic beauty. The investment casting stainless steel solid Lever and 2mm thick Rosette are constructed with Baton's plug type Rosette Adapter (LT-RA281D). Bolting screws are concealed, and coupled with unmatched style and reliability.

The 1-1/2" center to center threaded post works with Series 'LT' Tubular Latch and Series 'A' Mortise Lock cases.

Hub size: 8mm on square. Please refer to page 83 for optional Spindles. Specify Passage or Privacy when ordering.

Finishes:

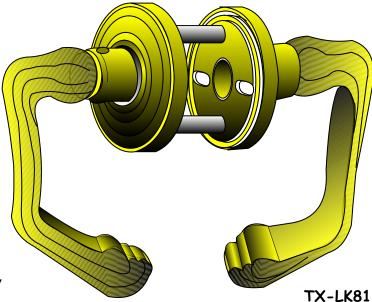
US32	Bright polished stainless steel
US32D	Satin stainless steel
03320	Julin Stumess Steel
ZG32	Bright polished
	stainless steel and
	Zirconium/Gold
ZG32D	Satin stainless steel
	and Zirconium/Gold

Sock No.	Description
TX-LK81	Classic Lever Set

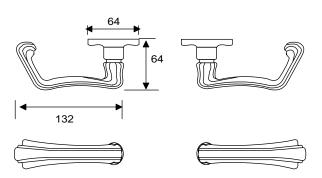
Latch and Mortise Lock case and Spindle are separate purchase items.

Please refer to

- a) pages L01~L09 for Series 'LT' Tubular Latches and related accessories
- b) pages A01 to A10 for Series 'A' Mortise Lock Cases and
- c) pages D10, D11 and E01~E13 for Series
 'D', 'E', 'F', 'G', 'K' Mortise Lock Cases
 d) page T25 for optional Spindles



LT-RA281D



TX-TA 7V

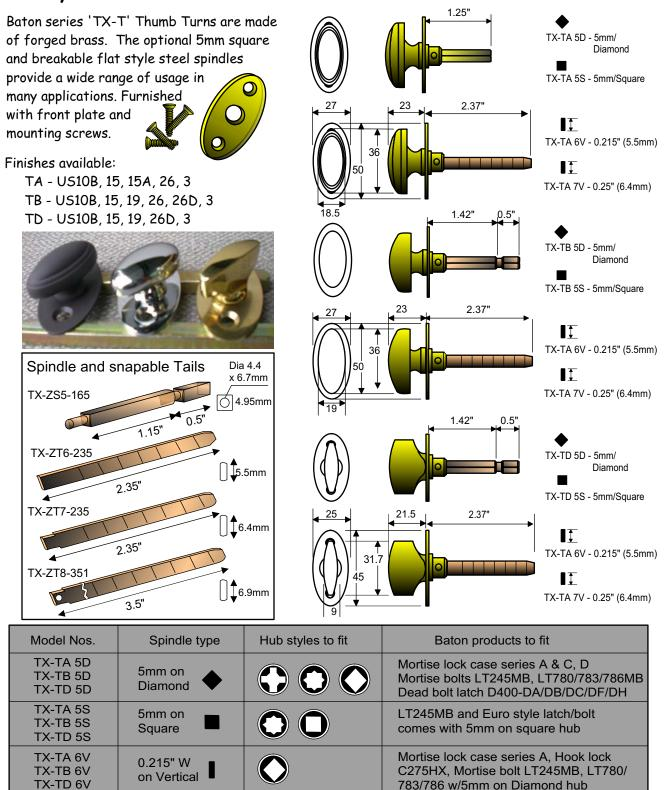
TX-TB 7V

TX-TD 7V

0.25" W.

on Vertical

Series 'TX-T' Brass Thumb Turns



 \bigcirc

Mortise lock cases seroes D500, D600

Deadbolt latches D4

Series 'N6S' Spindle and Dummy Adapter – 7.3mm

Spindles

Baton's series 'N' Spindles are made of wrought steel for 7.3mm hub. Available with the following models:

-Half Spindle -

for Grip Handle on one side with interior Knob/Lever trim (HL or HK). -Solid Spindle -

one piece construction, for Passage. -Swivel Spindle -

for Privacy and Entrance.

Stock No.	Description
N6S-H125	Dummy Spindle 1.25"
N6S-H275	Half Spindle 2.75"
N6S-S400	Solid Spindle 4"
N6S-S450	Solid Spindle 4.5"
N6S-S500	Solid Spindle 5"
N6S-W400	Swivel Spindle 4"
N6S-W450	Swivel Spindle 4.5"
N6S-W500	Swivel Spindle 5"

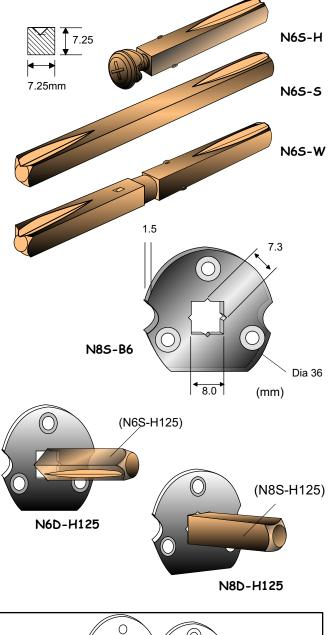
Dummy Spindle & Bracket - for Dummy trim

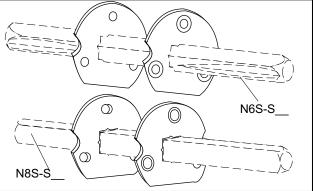
Stainless steel, with 7.3mm on diamond plus 8mm on square broaching, can be accommodated with both 7.3mm or 8.0mm spindles:

- a) Half Spindle for single side dummy trim
- b) Solid Spindle for double side dummy trim
- c) Swivel Spindle for one side dummy and other side active.

Furnished with 3/4" wood screws x 3

Stock No.	Description
N8S-B6	Spindle Bracket, for 7.3 & 8mm Spindles
N6D-H125	Dummy Spindle set 7.3 mm x 1.25"
N8D-H125	Dummy Spindle set 8mm x 1.25"





Series 'N8' Spindle, Dummy Bracket Hub Sleeve – 8mm

Spindles

Baton's series 'N' Spindles are made of wrought steel for 8mm hub. Two styles are available: 'NS' Spindles feature groove cut, facilitating the set screw of Knob/Lever mount without slipping. 'NT' Spindles feature a 7/16" off-center hole drilled to allow the pointed set screw to stick on to the spindle. Both styles are available with the following models:

- -Half Spindle for Grip Handle on one side with interior Knob/Lever trim (HL or HK).
- -Solid Spindle one piece construction, for Passage. -Swivel Spindle - for Privacy and Entrance.

Stock No.	Description				
N8S-H 275	Half Spindle 2.75"				
N8S-S 400	Solid Spindle 4"				
N8S-S 450	Solid Spindle 4.5"				
N8S-S 500	Solid Spindle 5"				
N8S-W 400	Swivel Spindle 4"				
N8S-W 450	Swivel Spindle 4.5"				
NS8-W 500	Swivel Spindle 5"				
N8T-H 350	Half Spindle 3.5"				
N8T-S 400	Solid Spindle 4"				
N8T-S 437	Solid Spindle 4.375"				
N8T-S 500	Solid Spindle 5"				
N8T-S 700	Solid Spindle 7"				
N8T-W 400	Swivel Spindle 4"				
N8T-W 437	Swivel Spindle 4.375"				
N8T-W 450	Swivel Spindle 4.5"				
N8T-W 500	Swivel Spindle 5"				
N8T-W 700	Swivel Spindle 7"				

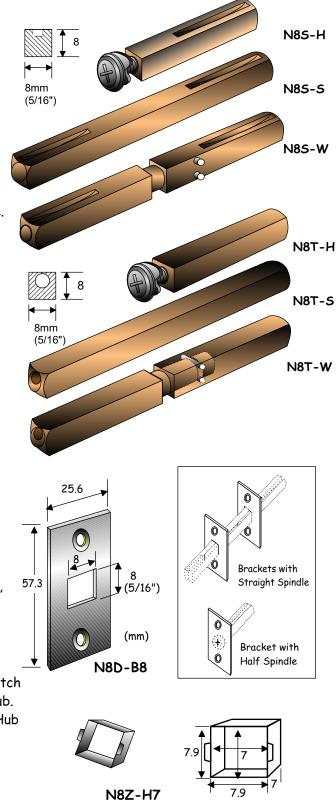
Spindle Bracket- for Dummy trim

Stainless steel, can be accommodated with a) Half Spindle for single side dummy trim mount, b) Straight Spindle for double side dummy trim mount, or c) Swivel Spindle for one side dummy and other side active.

Hub Sleeve 7x7mm

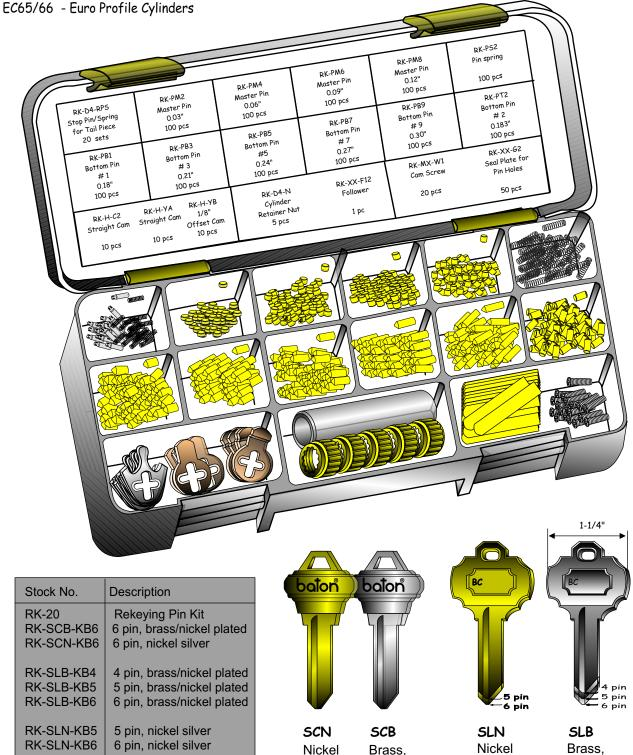
-for converting a mortise lock case or Tubular Latch to take a 7x7mm spindle from a regular 8mm Hub. For the split hub application, simply insert the Hub Sleeve from each side of the Hubs.

Stock No.	Description
N8D-B8	Spindle Bracket, w/2 screws
N8Z-H7	Hub Sleeve 7x7mm



Model RK-20 Rekeying Kit & SB/SL Key Blanks

This rekeying pin kit is designed for Baton cylinders that are stamped with 'BC' code or other compatible cylinders. AC29/30/31 - Mortise Cylinders, D400-AK5/AK6 - Key in knob Cylinders D400-AS/AD - Deadbolt Cylinders D421/422/461/462 - Deadbolts ECCE/CC - Even DecCite Cylinders



silver

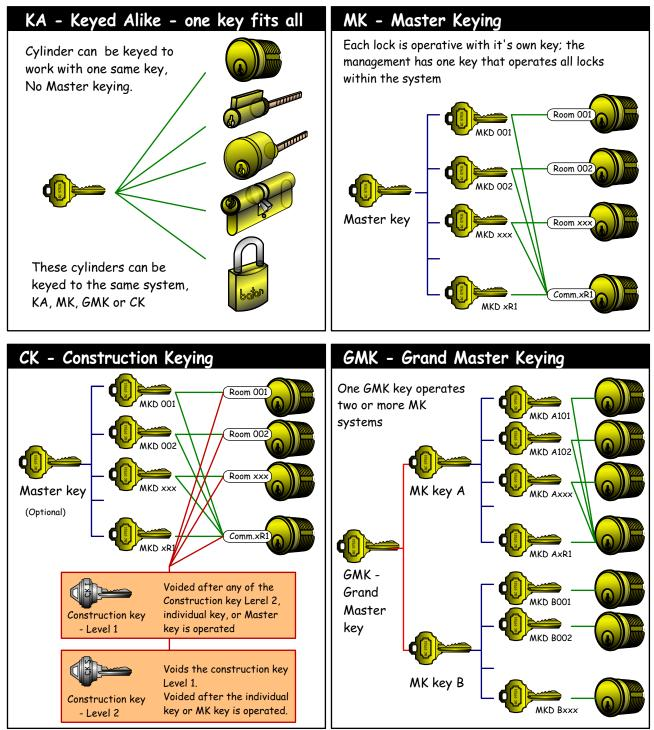
Nickel plated

silver

Nickel plated

Security Products In-house Keying Services

Baton's series 'AC', 'D4' and 'EC' cylinders that are constructed with 'Schlage-C' keyway, can be keyed to Keyed Alike (KA), Master Keying (MK), Grand Master Keying (GMK) or Construction Keying (CK1, CK2). Please call our CSR for the details.



Measurement Chart - Inch vs. MM

Inc	ch	MM	Inc	ch	MM	Inc	ch	MM
1/16"	0.0625"	1.5875	1-1/16"	1.0625"	26.9875	2-1/16"	2.0625"	52.3875
1/8"	0.1250"	3.1750	1-1/8"	1.1250"	28.5750	2-1/8"	2.1250"	53.9750
3/16"	0.1875"	4.7625	1-3/16"	1.1875"	30.1625	2-3/16"	2.1875"	55.5625
1/4"	0.2500"	6.3500	1-1/4"	1.2500"	31.7500	2-1/4"	2.2500"	57.1500
5/16"	0.3125"	7.9375	1-5/16"	1.3125"	33.3375	2-5/16"	2.3125"	58.7375
3/8"	0.3750"	9.5250	1-3/8"	1.3750"	34.9250	2-3/8"	2.3750"	60.3250
7/16"	0.4375"	11.1125	1-7/16"	1.4375"	36.5125	2-7/16"	2.4375"	61.9125
1/2"	0.5000"	12.7000	1-1/2"	1.5000"	38.1000	2-1/2"	2.5000"	63.5000
9/16"	0.5625"	14.2875	1-9/16"	1.5625"	39.6875	2-9/16"	2.5625"	65.0875
5/8"	0.6250"	15.8750	1-5/8"	1.6250"	41.2750	2-5/8"	2.6250"	66.6750
11/16"	0.6875"	17.4625	1-11/16"	1.6875"	42.8625	2-11/16"	2.6875"	68.2625
3/4"	0.7500"	19.0500	1-3/4"	1.7500"	44.4500	2-3/4"	2.7500"	69.8500
13/16"	0.8125"	20.6375	1-13/16"	1.8125"	46.0375	2-13/16"	2.8125"	71.4375
7/8"	0.8750"	22.2250	1-7/8"	1.8750"	47.6250	2-7/8"	2.8750"	73.0250
15/16"	0.9375"	23.8125	1-15/16"	1.9375"	49.2125	2-15/16"	2.9375"	74.6125
1"	1.0000"	25.4000	2"	2.0000"	50.8000	3"	3.0000"	76.2000
Inc	ch	MM	Inc	Inch		Inch		MM
3-1/16"	3.0625"	77.7875	4-1/16"	4.0625"	103.1875	5-1/16"	5.0625"	128.5875
3-1/8"	3.1250"	79.3750	4-1/8"	4.1250"	104.7750	5-1/8"	5.1250"	130.1750
3-3/16"	3.1875"	80.9625	4-3/16"	4.1875"	106.3625	5-3/16"	5.1875"	131.7625
3-1/4"	3.2500"	82.5500	4-1/4"	4.2500"	107.9500	5-1/4"	5.2500"	133.3500
3-5/16"	3.3125"	84.1375	4-5/16"	4.3125"	109.5375	5-5/16"	5.3125"	134.9375
3-3/8"	3.3750"	85.7250	4-3/8"	4.3750"	111.1250	5-3/8"	5.3750"	136.5250
3-7/16"	3.4375"	87.3125	4-7/16"	4.4375"	112.7125	5-7/16"	5.4375"	138.1125
3-1/2"	3.5000"	88.9000	4-1/2"	4.5000"	114.3000	5-1/2"	5.5000"	139.7000
3-9/16"	3.5625"	90.4875	4-9/16"	4.5625"	115.8875	5-9/16"	5.5625"	141.2875
3-5/8"	3.6250"	92.0750	4-5/8"	4.6250"	117.4750	5-5/8"	5.6250"	142.8750
3-11/16"	3.6875"	93.6625	4-11/16"	4.6875"	119.0625	5-11/16"	5.6875"	144.4625
3-3/4"	3.7500"	95.2500	4-3/4"	4.7500"	120.6500	5-3/4"	5.7500"	146.0500
3-13/16"	3.8125"	96.8375	4-13/16"	4.8125"	122.2375	5-13/16"	5.8125"	147.6375
3-7/8"	3.8750"	98.4250	4-7/8"	4.8750"	123.8250	5-7/8"	5.8750"	149.2250
3-15/16"	3.9375"	100.0125	4-15/16"	4.9375"	125.4125	5-15/16"	5.9375"	150.8125
4"	4.0000"	101.6000	5"	5.0000"	127.0000	6"	6.0000"	152.4000